Workplace Equity Study

October 2020





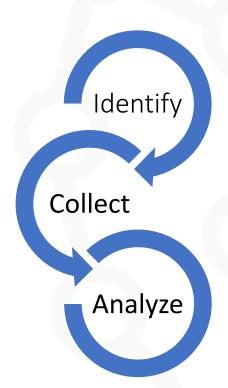
Content directory

Methodology	2
Key Findings	3
Pay Equity	5
Diversity, Equity and Inclusion (DE&I)	17
Respondent Profile	26
Detailed Data Tables	30
Contact Us.	31





Methodology



WorldatWork, in partnership with Korn Ferry, invited its broader membership and customer base to participate in an electronic survey on pay and workplace equity. Email invitations were sent directly to participants on 9/09/2020 and results were collected over a 22-day period.

A total of 964 responses were received, representing organizations of different sizes and across multiple industries. The survey has a 3% overall margin of error at a confidence level of 95%. Sample sizes vary by question.





Key Findings: Pay Equity

- Of all organizations surveyed, a majority (60%) are taking action on pay equity management
- Most organizations engaged in pay equity management are primarily focused on pay equity analysis and pay equity adjustments, and ensuring quality in job evaluation; however, fewer are focused on communicating results internally and externally
- Primary objectives of pay equity management processes are to be ethical, followed by limiting and removing bias between protected employee classes
- Most organizations conduct pay equity analyses on an annual basis and have not delayed this analytic work due to the pandemic or economic downturn
- Potential costs in addressing pay inequities is seen as the top challenge in this work followed by addressing underlying drivers of pay equity gaps and the use of manager discretion in making pay decisions
- Use of basic descriptive statistics (e.g. averages, medians) is the most common analysis methodology utilized across most groups. Larger organizations favor use of multivariate regression analysis.
- Most organizations do not broadly communicate the intent and general findings of pay equity work to most employees





Key Findings: Diversity, Equity and Inclusion (DE&I)

- Of surveyed organizations, 70% are taking action on DE&I initiatives
- Organizations engaged in DE&I initiatives are primarily focused on defining strategy, policies and practices, providing unconscious bias training and developing processes to ensure diverse candidate pools for talent acquisition
- Primary objectives of DE&I initiatives are to build and maintain a culture of trust and removing bias between groups of employees
- There is a broad range of leadership involvement and impact on DE&I initiatives
 - About a third of organizations report limited leader involvement
 - Less than a third report that leaders are key DE&I change agents
- Most organizations report conducting DE&I audits annually; however, a high percentage do not have a formal audit cadence established
- There are several key challenges in executing DE&I initiatives including costs in resourcing, implementing and sustaining DE&I initiatives and lack of an overarching DE&I philosophy and strategy
- Half of organizations report that they do not have metrics in place to measure the effectiveness of DE&I initiatives. Of organizations with metrics in place, they are split between lagging and leading/predictive indicators of success.



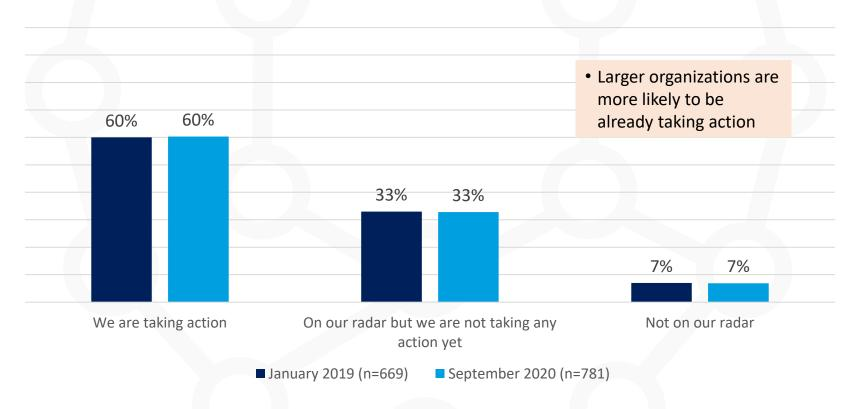


Pay Equity



Most organizations are acting on pay equity

Which of the following statements reflects your organization's focus on pay equity management?



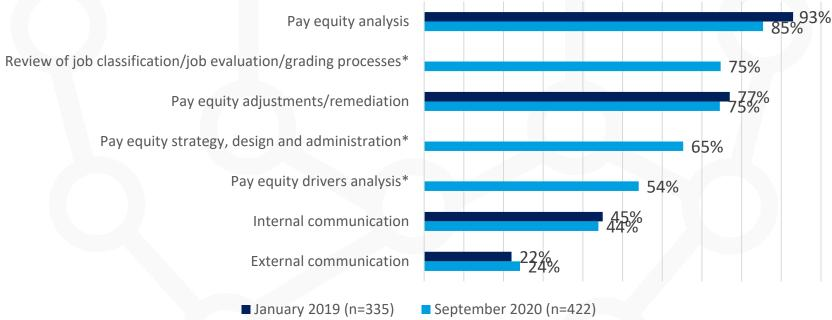




Pay equity focus primarily in analysis and remediation

Please indicate your organization's activity level for the following pay equity-related actions over the past 12 months.









* New answer options added in September 2020

Multiple objectives in undertaking pay equity – particularly ethical concerns

How influential are each of the following on your organization's decision to conduct pay equity analyses?

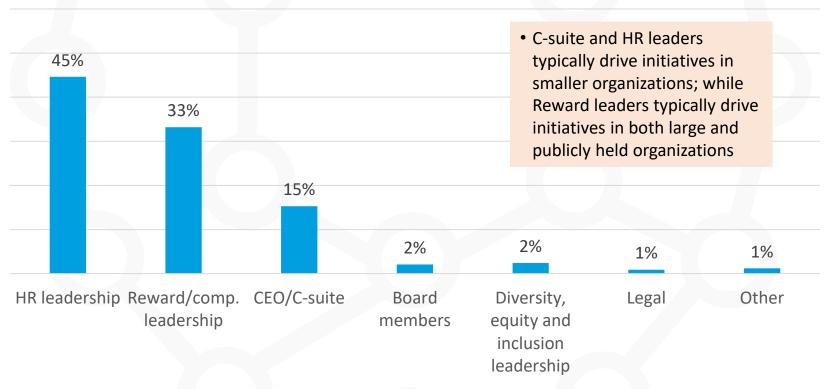
	Not Influential	Somewhat Influential	Moderately Influential	Very Influential	Extremely Influential
It is the right thing to do ethically	2%	3%	11%	36%	48%
To remove bias against protected classes	4%	7%	16%	43%	30%
To build/maintain a culture of trust	1%	8%	15%	47%	29%
It makes economic/business sense	6%	9%	20%	40%	26%
To close the overall (raw) wage gaps by gender	8%	8%	21%	41%	23%
To close the overall (raw) wage gap by ethnicity	12%	9%	22%	36%	21%
To mitigate legal risk	9%	18%	22%	35%	16%
To align our actions with employee expectations	3%	11%	27%	44%	15%





HR/Reward are primary drivers of pay equity work

Who from your organization is the primary group driving and owning pay equity initiatives?

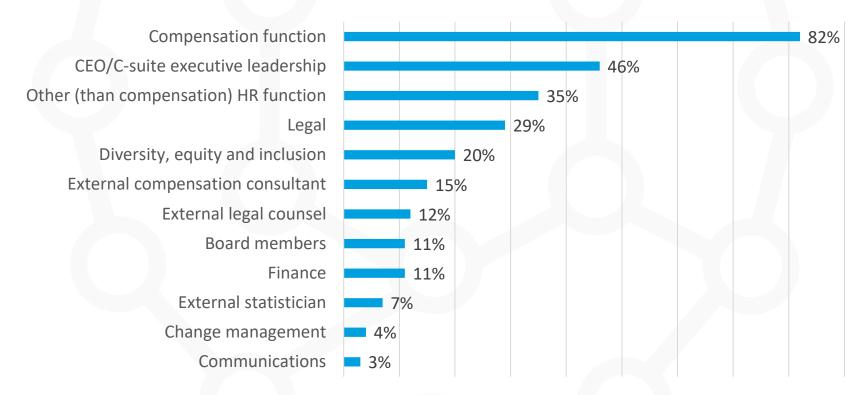






Reward function typically assesses and manages pay equity work

Who from your organization is typically involved in assessing or managing pay equity activities? (Please select all that apply.)

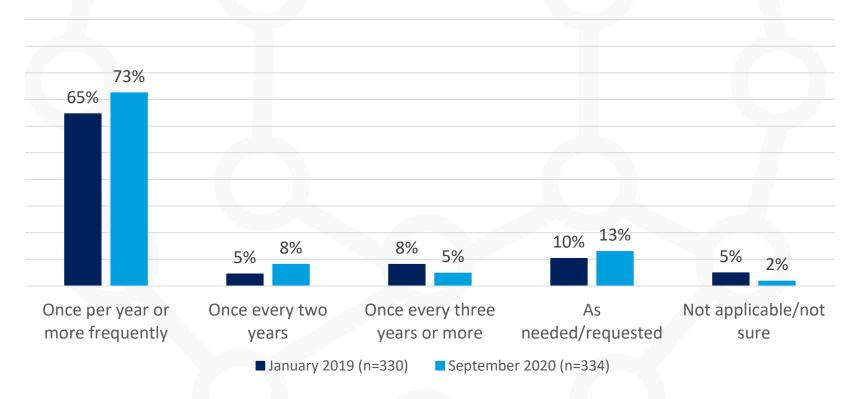






Pay equity analyses are typically conducted annually

How often does your organization typically conduct compensation analysis for discrepancies in pay equity?

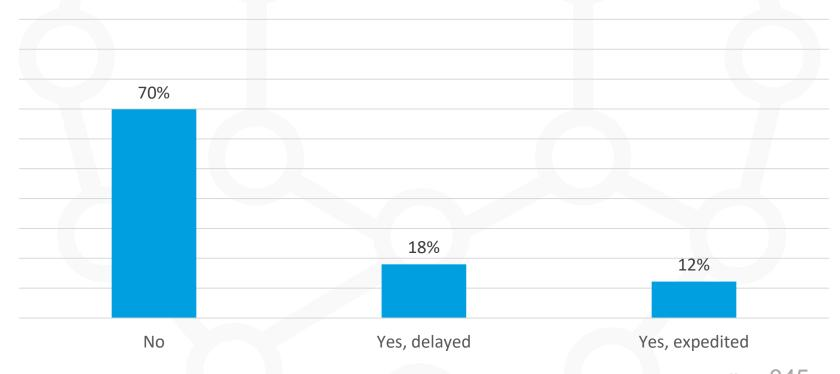






Recent events have not slowed analytic work

Due to recent events (e.g. pandemic, workforce changes, diversity and inclusion agenda, racial equity commitments) has your organization decided to delay or expedite when you would typically conduct compensation analysis for gaps in pay equity?

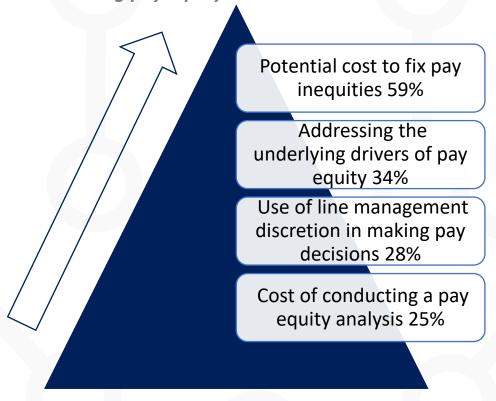






Potential costs in addressing pay inequities seen as the top concern by organizations

Please rank the following items in order of the level of difficulty they present at your organization when establishing pay equity.





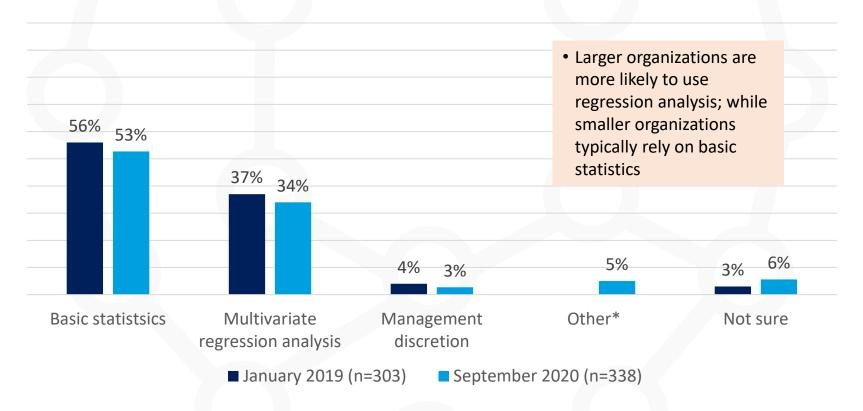


n = 338

Order represents percentage of respondents ranking items in top 3 of importance. ©2020 W

Basic statistics and multivariate regression are primary analysis tools

What is the primary analysis methodology utilized for pay equity?



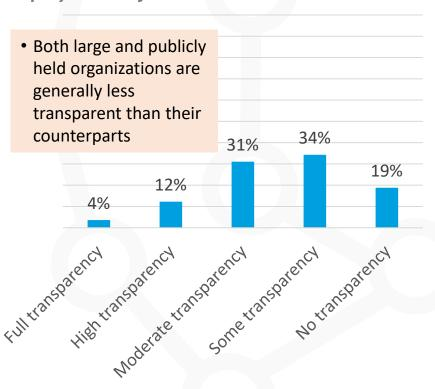




*Answer option added in September 2020

Most organizations limit transparency in pay equity communications

When communicating pay equity initiatives, how much do you share with the broader employee workforce?



- Full transparency (e.g. pay equity and policies are shared, individual pay levels and increases are shared)
- High transparency (e.g. pay equity strategy and policies are shared, high-level pay equity analysis findings are shared, but not individual pay levels increases)
- Moderate transparency (e.g. pay equity strategy and policies are shared with employees)
- Some transparency (e.g. managers may be aware that a pay equity management process exists, but most employees are not)
- No transparency (e.g. most managers and employees are not aware of a pay equity management process)

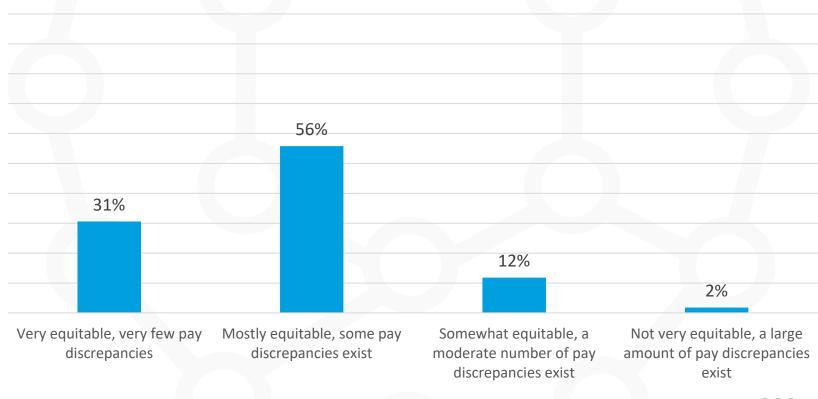






Most organizations give themselves reasonable marks for pay equity management

How equitable do you feel the current pay practices are at your organization?





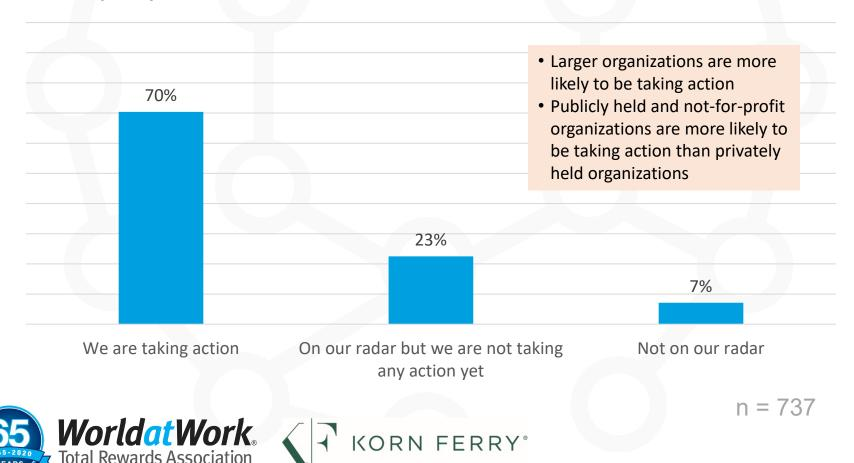


Diversity, Equity and Inclusion (DE&I)



Majority of organizations are acting on DE&I

Which of the following statements reflects your organization's focus on diversity, equity and inclusion (DE&I) initiatives?



DE&I strategy development, unconscious bias training and diverse candidate pools cited as top actions

Indicate your organization's activity level for the following DE&I actions over the past 12 months.

Defining DE&I strategy, policies and practices

Unconscious bias training for managers and employees

Employee Resource Group (ERG) support, resources and education

Employee engagement surveys that measure perceptions of inclusiveness

Processes in place to ensure diverse talent pools of candidates for job openings

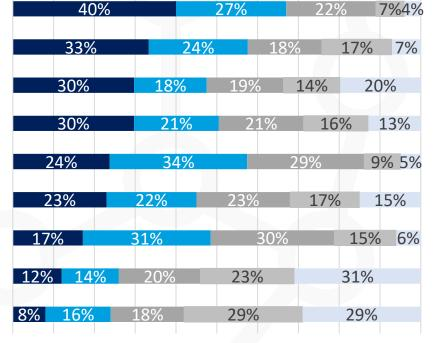
Formal reporting of diversity mix across employee groups

Creating equitable and transparent advancement and training opportunities

DE&I scorecard and metrics of effectiveness tied to manager performance objectives

■ Moderate activity

Formal mentor programs focused on under-represented employee groups



Considering activity



Total Rewards Associatio

■ High activity



Some activity

n = 463

No current activity

Most organizations cite more than one objective for DE&I initiatives

How influential are each of the following on your organization's commitment to DE&I initiatives?

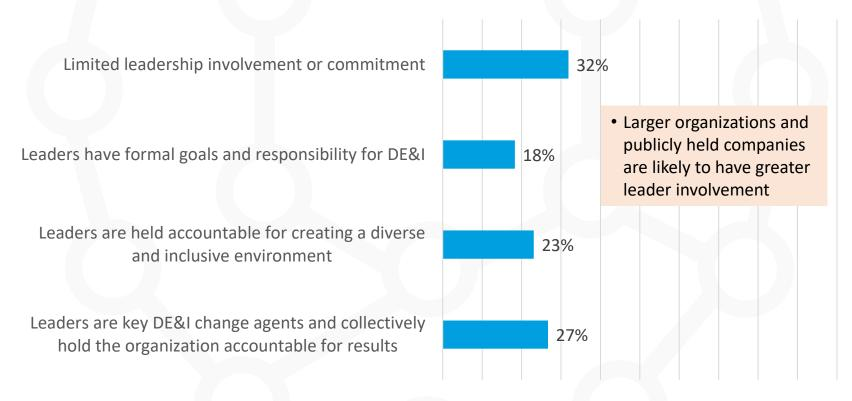
	Not Influential	Somewhat Influential	Moderately Influential	Very Influential	Extremely Influential
To build/maintain a culture of trust	1%	5%	13%	34%	47%
To remove bias against protected classes	2%	6%	17%	33%	42%
To align our actions with employee expectations	2%	7%	23%	40%	29%
It makes economic/business sense	5%	10%	26%	33%	26%
To improve business performance	5%	10%	25%	34%	26%
To mitigate legal risk	9%	22%	33%	26%	11%





No consistent level of leadership involvement in DE&I efforts

What is the level of leadership involvement in DE&I efforts?

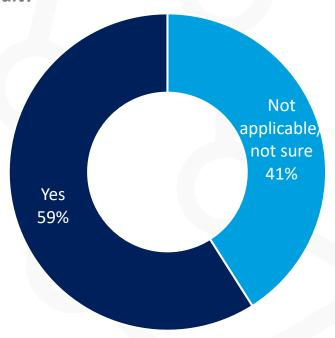






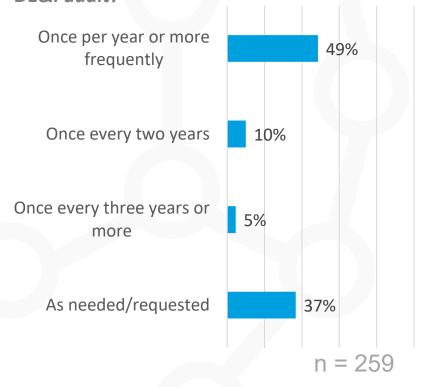
Only 29% of respondents indicated their organization conducts a DE&I audit once per year or more often

Does your organization conduct a DE&I audit?



n = 442

How often does your organization conduct a DE&I audit?

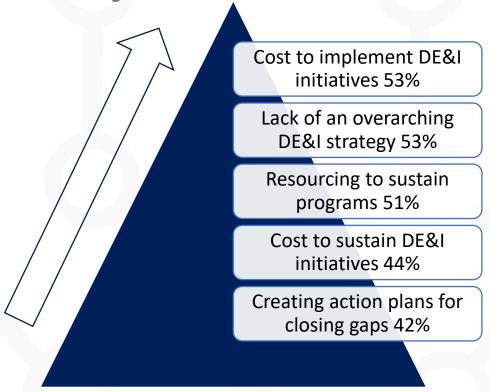






Unlike pay equity, there are multiple barriers being cited at a high frequency

Please rank the following items in order of the level of difficulty they present at your organization when establishing DE&I initiatives.





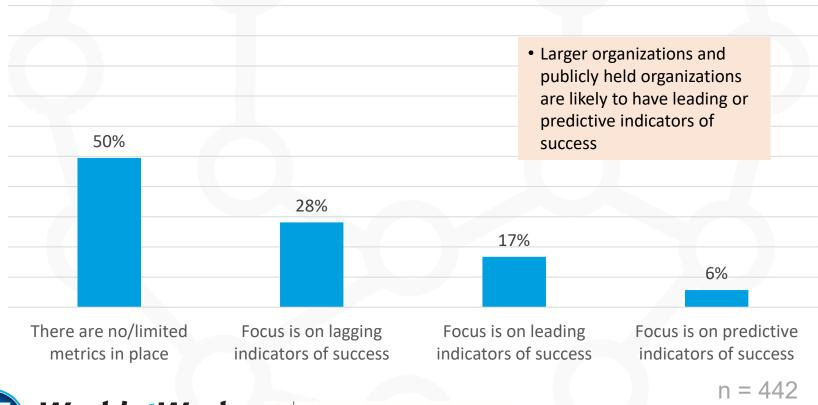


n = 413

Order represents percentage of respondents ranking items in top 3 of importance. ©2020 W

Many organizations do not yet have DE&I scorecard metrics in place

What type of metrics are in place to measure DE&I results?

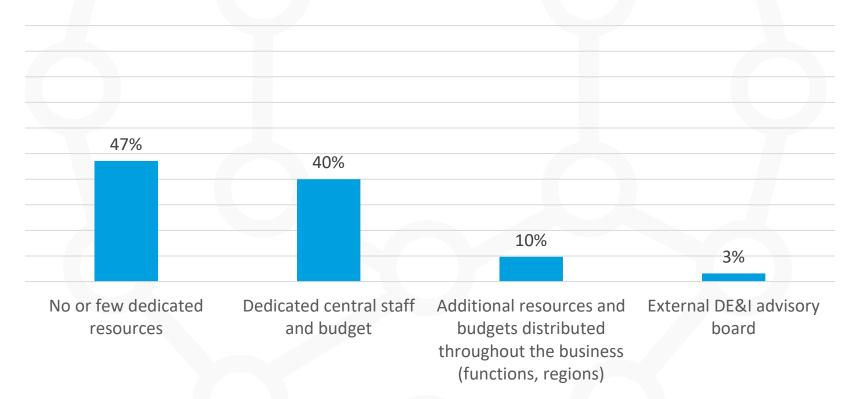






DE&I resourcing is limited

What is the level of resourcing/staffing of DE&I efforts?





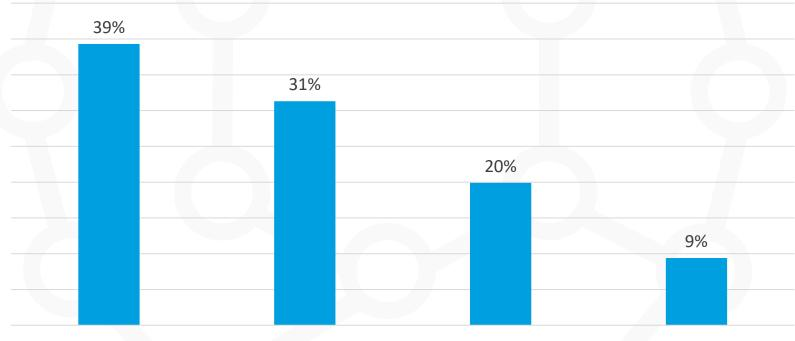


Respondent Profile



Organization type

Your organization is:



Private, privately-held

Private, publicly traded Nonprofit/Not-for-profit

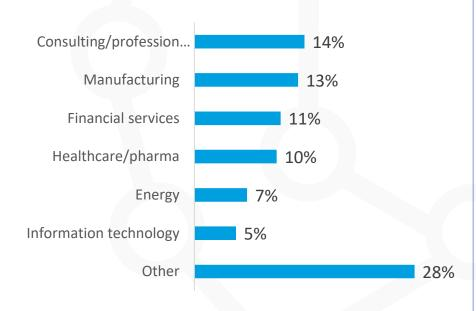
Government/Public sector





Organization industry and size

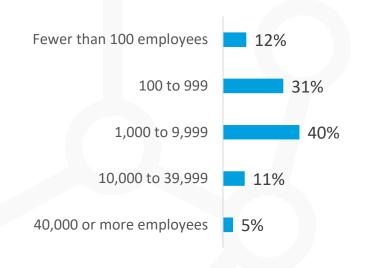
Under which industry does your organization fall?



Only industries with at least 5% of responding organizations are listed here.

n = 638

How many full-time equivalent (FTE) employees does your organization have?







Level of responsibility

Please choose the term that best describes your current level of responsibility (consultants please choose the Consultant category, regardless of your responsibility level within the organization).







Contact Us



Contact us

WorldatWork Headquarters

14040 N. Northsight Blvd. Scottsdale, AZ 85260

Telephone

877-951-9191 (United States and Canada) +1 480-922-2020 (other countries)

Fax

480-483-8352

Email

customerrelations@worldatwork.org

Website

worldatwork.org

Korn Ferry

1900 Avenue of the Stars, #2600 Los Angeles, CA 90067

Telephone

+1 312 228 1848

Email

workplace.equity@kornferry.com

Website

kornferry.com





Tell us what you think of this report!

As researchers, we love gathering feedback and your opinions are extremely valuable for helping us provide the research you want to see. Please take a couple minutes to complete a short survey. Thank you in advance for participating!

Click here to begin.

Sincerely,

The WorldatWork Research Team



